V1570 SERIES

HOUSING MOUNTS





FEATURES

- For indoor/outdoor installations
- Die-cast aluminium
- Easy installation and maintenance

V1571-W wall mount is specially designed for V1401 and V1405 small housing and provides 360° horizontal adjustment and proper vertical adjustment. The maximum load is 15kg.

V1573 and V1573-2 mounts are specially designed for V1405, V1406 and V1407 indoor/outdoor housing and provide 360° horizontal adjustment and proper vertical adjustment.

V1573-A wall mount is specially designed to install the cables inside the mount and provide 360° horizontal adjustment and proper vertical adjustment. V1573-A has the maximum load of 20kg, which can be used for installation of V1405-7-1 and V1405-10SH-1 housing.

V1573-B mount is specially designed to install the cables inside the mount and provide 360° horizontal adjustment and proper vertical adjustment. V1573-B has the maximum load of 15kg, which can be used for installation of VS351 integrated camera and V1406-15S-L housing.

TECHNICAL SPECIFICATIONS

Housing Installation	V1571-W: Fix with two M6x16 hex socket head
	cap screws;
	V1573: Fix with two M6x16 hex socket head
	cap screws;
	V1573-2: Fix with two M6x16 hex socket head
	cap screws;
	V1573-A: Fix with two 1/4" hex socket head
	cap screws;
	V1573-B: Fix with three 1/4" hex socket head
	cap screws;
Weight	V1571-W: 1.43 lbs. (0.65 kg);
	V1573: 2.43 lbs. (1.1 kg)
	V1573-2: 2.43 lbs. (1.1 kg)
	V1573-A: 1.70 lbs. (0.77 kg)
	V1573-B: 1.17 lbs. (0.53 kg)

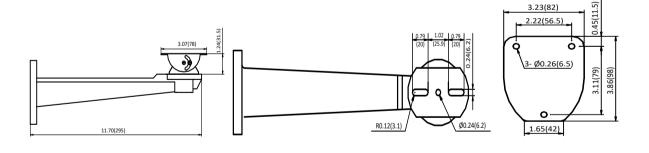
Loading	V1571-W: 33.07 lbs. (15 kg);
	V1573: 44.09 lbs. (20 kg)
	V1573-2: 44.09 lbs. (20 kg)
	V1573-A: 44.09 lbs. (20 kg)
	V1573-B: 33.07 lbs. (15 kg)
Box Dimensions (L×W×H)	V1571-W: 12.20"×4.33"×3.35"
	(310mm×110mm×85mm);
	V1573: 5.31"×4.72"×3.94"
	(135mm×120mm×100mm)
	V1573-B: 7.87"×4.65"×4.72"
	(200mm×118mm×120mm)

ORDERING INFORMATION

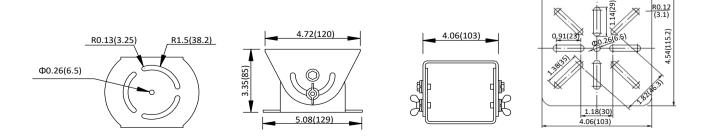
V1571-W	Wall Mount, H/V adjustable for housing (V1405), 33.07 lbs (15 kg) load
V1573	Mount Adapter, Adds H/V adjustability to Wall Mount for housing (V1405, V1406, V1407), 44.09 lbs (20 kg) load
V1573-2	Mount Adapter, Adds H/V adjustability to Wall Mount for housing (V1405, V1406, V1407), 44.09 lbs (20 kg) load
V1573-A	Wall Mount, H/V adjustable for housing (V1405-7-1, V1405-10SH-1), 44.09 lbs (20 kg) load
V1573-B	Cross-bar Mount, H/V adjustable for VS351 integrated camera and V1406-15S-L housing, 33.07 lbs. (15 kg) load

DIMENSIONS

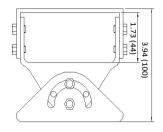
V1571-W

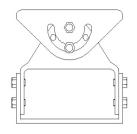


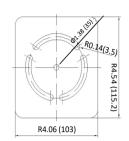
V1573

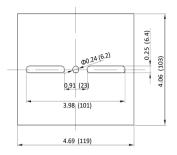


V1573-2

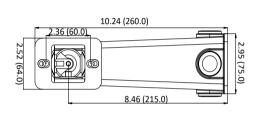


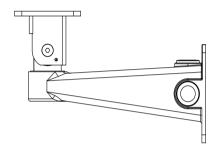


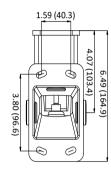




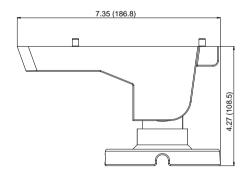
V1573-A

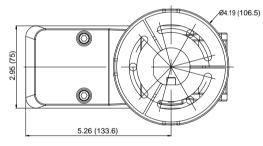


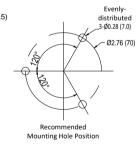




V1573-B







(Unit: inch, in the parentheses is mm)